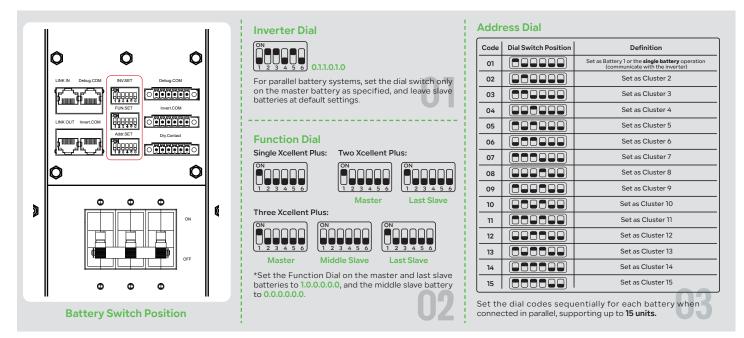
# SETTING GUIDE Xcellent Plus Voltronic Inverter

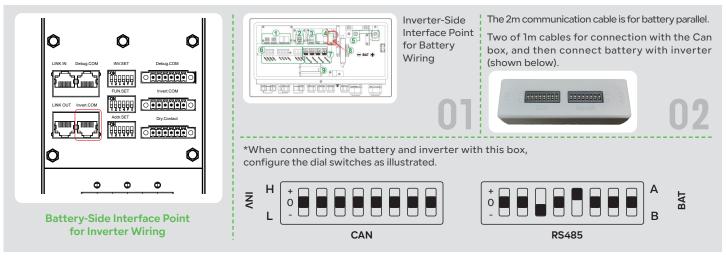


#### Battery Dial Setting


Model Example: InfiniSolar WP LV Premium Inverter



### Battery & Inverter Communication Cable Settings



#### Inverter Settings



After touching and holding "Enter" button for 2 seconds, the unit will enter setting mode. Press "UP" or "DOWN" button to select setting programs. And then, press "ENTER" button to confirm the selection or ESC button to exit

#### \*Parameters for other inverters can be adjusted according to specific customer requirements.

## 4 End Settings

For further inquiries or assistance, please scan the QR codes below for more support.



Technical Support

Website